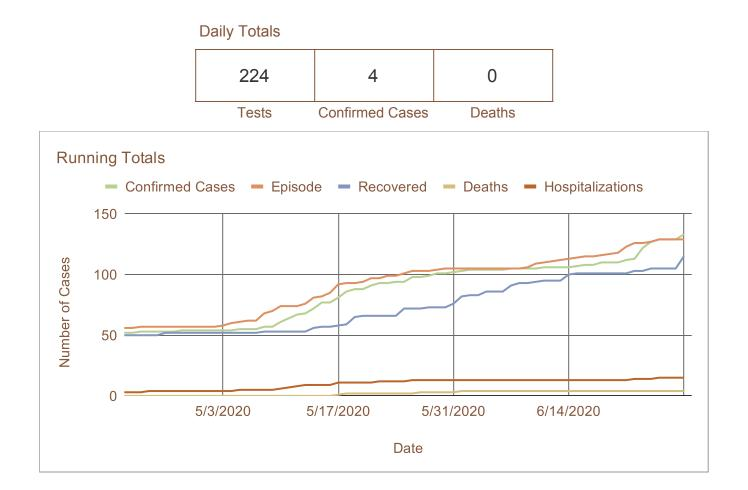
# Humboldt County COVID-19 Dashboard

(	Cumulative Totals				
	10,750	133	115	4	15
	Tests	Confirmed Cases	Recovered	Deaths	Hospitalizations

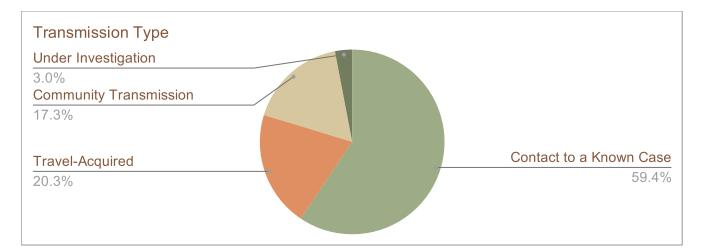
Daily Data - Last Updated: 6/29/2020

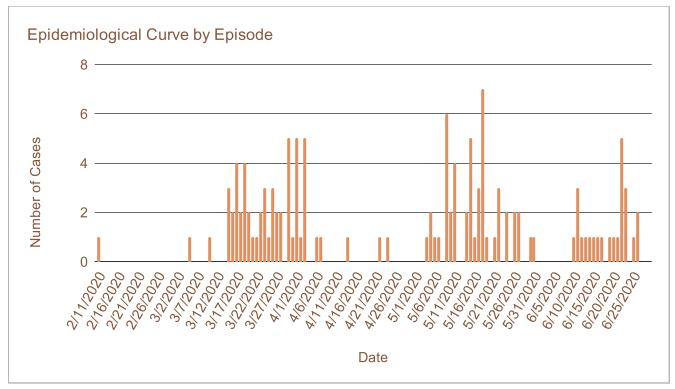


#### Public Health Laboratory Info

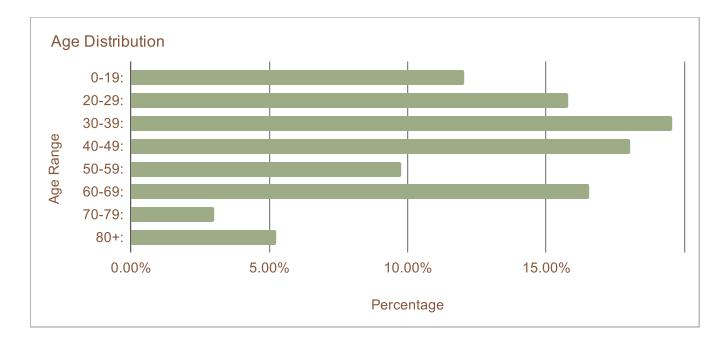
Supply capacity2,200Testing capacity70Turnaround time24-72 Hrs

4.00% Positivity Rate (Over Past Week)





Weekly Data - Last Updated: 6/29/2020



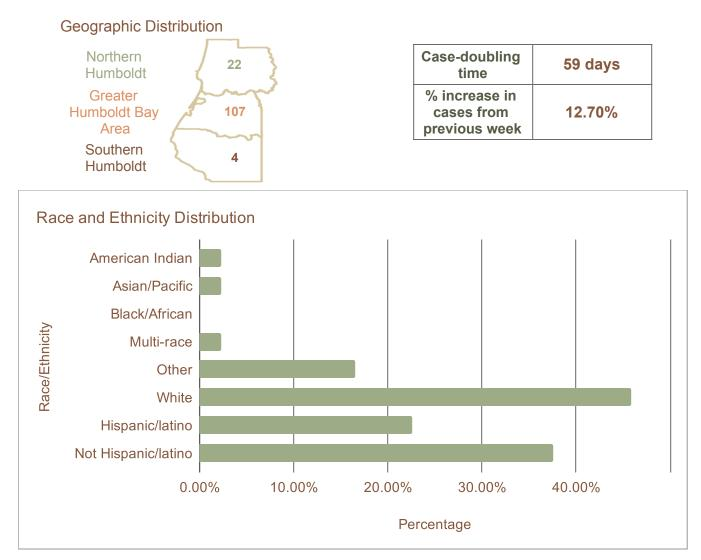
## Cumulative Positive Test Rate since 2/11/2020

## 1.24%

1.53%

Current Infection (Diagnostic)

Previous Infection (Antibody)



#### Estimated Percent of Population Tested for Current Infection

Region	%
Humboldt County	8.04%
California	9.91%
United States	9.04%

#### Estimated Rate of Confirmed Cases (per 100,000)

Region	Testing Rate	
Humboldt County	98	
California	540	
United States	778	

